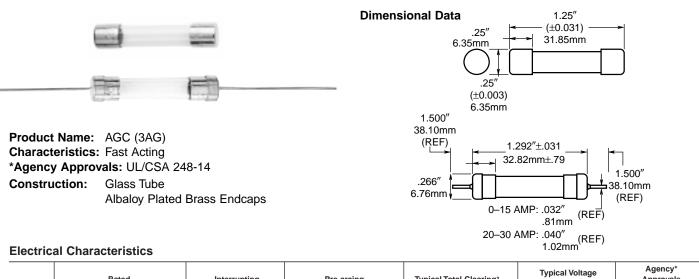
Bussmann®

Fast Acting Glass Fuses

For 1/4" x 1-1/4" (6.3mm x 32mm)

AGC AGC-V



Rated Current	Rated Voltage		Interrupting Rating ¹		Pre-arcing I²T (A²sec)		Typical Total Clearing ³ I ² T (A ² sec)		Typical Voltage Drop² Volts at 100% Rated	Agency* Approvals		
										L.	U.R.	csA
	AC (Max.)	DC ⁶ (Max.)	AC	DC ⁶	AC	DC ⁶	AC	DC ⁶	Current	`)	ö
/20	250V	250V	35A	35A	2.60 x 10 ⁻⁴	4.09	6.50 x 10 ⁻⁴	7.94	.67	•		٠
/16	250V	250V	35A	35A	2.40 x 10 ⁻⁴	7.60 x 10 ⁻⁵	3.40 x 10 ⁻⁴	2.12 x 10 ⁻⁴	10.41	•		•
/10	250V	250V	35A	35A	5.50 x 10 ⁻⁴	4.77 x 10 ⁻⁴	1.01 x 10 ⁻³	1.27 x 10 ⁻³	6.00	•		•
/8	250V	250V	35A	35A	.003	.002	.69	.003	4.67	•		•
/16	250V	250V	35A	35A	.008	.007	.84	.011	4.12	•		•
/10	250V	250V	35A	35A	.011	.008	.74	.013	4.51	•		•
4	250V	250V	35A	35A	.015	.014	.38	.049	.89	•		•
10	250V	250V	35A	35A	.044	.040	1.57	.051	2.88	•		•
/8	250V	250V	35A	35A	.091	.072	2.59	.118	4.59	•		•
5/100	250V	250V	35A	35A	.12	.09	2.78	2.67	2.67	•		•
/2	250V	250V	35A	35A	.28	.24	2.75	1.41	.59			•
4	250V	250V	35A	35A	.82	.80	3.69	1.49	.37	•		•
	250V	250V	35A	35A	1.50	1.44	5.21	2.87	.31	•		•
-1/4	250V	250V	100A	100A	1.95	2.14	10.69	9.66	.35			•
-1/2	250V	250V	100A	100A	3.44	3.80	16.41	19.08	.27			•
	250V	250V	100A	100A	5.4	-	22.14	-	.28	•		•
-1/4	250V	250V	100A	100A	6.0	5.93	19.04	15.70	.26			•
-1/2	250V	250V	100A	100A	5.3	7.36	19.70	14.67	.31			•
	250V	250V	100A	100A	12.19	13.25	27.29	24.07	.25	•		•
	250V	250V	200A	200A	25.08	27.57	74.91	51.20	.22			•
	250V	250V	200A	200A	7.08	7.19	39.80	22.70	.23			
	250V	250V	200A	200A	10.52	11.60	59.49	30.60	.23	•		•
	250V	250V	200A	200A	13.27	14.20	67.68	42.30	.23	•		•
	250V	250V	200A	200A	24.56	25.59	104.90	55.81	.19			•
	250V	250V	200A	200A	211.00	205.33	238.40	274.00	.18			
0	250V	250V	200A	200A	240.30	268.00	315.70	322.00	.20			•
5	32V		1000A		577.00		691.00		.14			•
0	32V		1000A		1241.00		1450.00		.12		•	•
5	32V		1000A		2276.00		2588.00		.11			•
0	32V		1000A		3812.00		4098.00		.12			

* Approvals: UL Listed, Std. 248-14, Guide #JDYX, File #E19180; CSA Certification,

Class #1422-01, File #53787; AGC & AGC-V UL Recognition, Guide #JDYX2, File #E19180. 1. Interrupting ratings were measured at 70% - 80% power factor on AC, and at a time constant described in UL 198L.

2. Voltage drop was measured at 25°C ± 3°C ambient temperature at rated current.

3. I²t was measured at listed interrupting rating and rated voltage.

4. Interrupting rating for AGC 1/500-10A @ 125V is 10000A. Interrupting rating listed corresponds to maximum rated voltage.

5. Other available sizes include: 1/500, 1/200, 1/100, 1/50, 1/32, 15/100, 175/1000, 1/3, 4/10, 6/10, 8/10, 1-2/10, 1-3/10, 1-6/10, 1-3/4, 1-8/10, 3-2/10, 3-1/2, 4-1/2, 6-1/4, 7-1/2, 12, and 14.

6.1-10A, UL Recognized for 125 VDC and 500 AIC. Other DC ratings are self-certified.

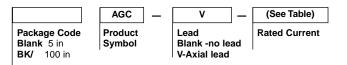
C€ CE logo denotes compliance with European Union Low Voltage Directive (50-1000 VAC, 75-1500 VDC). Refer to BIF document #8002 or contact Bussmann Application Engineering at 314-527-1270 for more information.



Time-Current Characteristics:

Rated	Percent of Rating							
Current	110%	135%	200%					
0-30	4hrs. (min)	60 min. (max)	120 sec. (max)					

Packaging & Ordering Information:



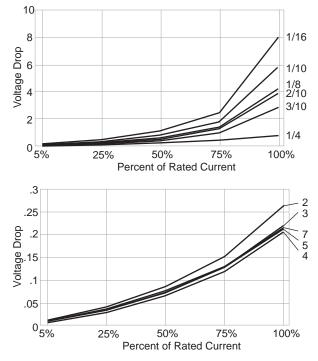
Bussmann®

AGC

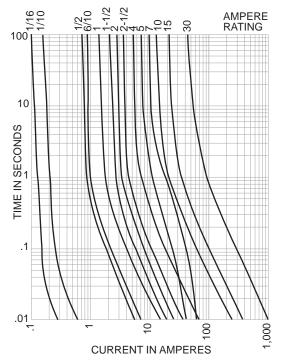
AGC-V

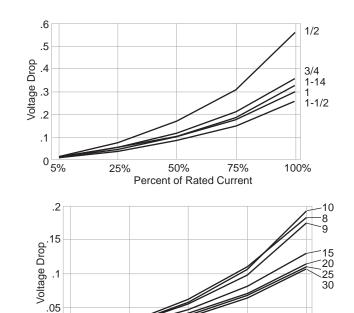
Fast Acting Glass Fuses For 1/4" x 1-1/4" (6.3mm x 32mm)

1.0 Typical Voltage Drop (At 25° C Ambient Temperture)



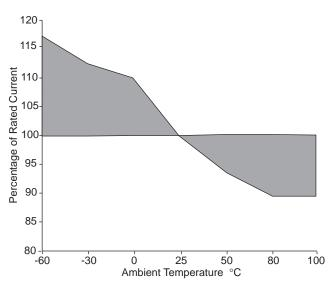
Time-Current Characteristic Curves–Average Melt (Full Size Curves Available)





05% 25% 50% 75% 100% Percent of Rated Current

2.0 Ambient Temperature Effect Chart (Derating Curve)



This bulletin is intended to clearly present comprehensive product data and provide technical information that will help the end user with design applications. Bussmann reserves the right, without notice, to change design or construction of any products and to discontinue or limit distribution of any products. Bussmann also reserves the right to change or update, without notice, any technical information contained in this bulletin. Once a product has been selected, it should be tested by the user in all possible applications.



rev. 4/7/97