LOW-PEAK®

Dual-Element, Time-Delay Fuses Class RK1 -- 600 Vac/300 Vdc

LPS-RK 70-600A



Catalog Symbol: LPS-RK_SP (600V) Ampere Rating: 70 to 600 Amperes

Voltage Rating: AC: 600 Volts (or less) DC: 300 Volts (or less) Interrupting Rating: AC: 300,000A RMS Sym. DC: 20,000 Amperes Agency Approvals:

U.L. Listed-Special Purpose**, Guide JFHR, File E56412 CSA Certified, (200,000 AIR) Class 1422-02, File 53787, Class RK1 per CSA C22.2 No. 248.12

Catalog Numbers

LPS-RK-70SP	LPS-RK-150SP	LPS-RK-350SP
LPS-RK-80SP	LPS-RK-175SP	LPS-RK-400SP
LPS-RK-90SP	LPS-RK-200SP	LPS-RK-450SP
LPS-RK-100SP	LPS-RK-225SP	LPS-RK-500SP
LPS-RK-110SP	LPS-RK-250SP	LPS-RK-600SP
LPS-RK-125SP	LPS-RK-300SP	_

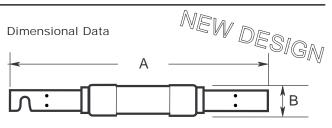
Available with tin plate option. Add suffix "-TP". (Ex.: LPS-RK-100SP-TP)

Carton Quantity and Weight—LPS-RK (600 Volts AC)

	, ,	,	,
Ampere	Carton	Weight*	
Ratings	Qty.	Lbs.	Kg.
70–100	1	2.20	1.0
110–200	1	1.10	0.5
225–400	1	2.36	1.1
450-600	1	3.44	1.5

*Weight per carton.

C€ CE logo denotes compliance with European Union Low Voltage Directive (50-1000 Vac, 75-1500 Vdc). Refer to BIF document #8002 or contact Bussmann Application Engineering at 314-527-1270 for more information.



D: 100 0 10		(inches)
1 1111111111111111111111111111111111111	1510115	HULCHEST

Ampere Ratings	"A"	"B"
70-100	7.88 (± 0.062)	1.16 (± 0.008)
110-200	9.63 (± 0.062)	1.66 (± 0.008)
225-400	11.63 (± 0.094)	2.38 (± 0.008)
450-600	13.38 (± 0.094)	2.88 (± 0.008)

Features:

- · Current-limitation for maximum short-circuit protection.
- Type 2 protection for IEC and NEMA starters when properly sized.
- · High inrush current motor protection.
- Time-delay permits 125% FLA sizing for back-up motor protection.
- · Protection against single-phase motor damage.
- · Low watt loss power consumption.
- · Electrically isolated endcaps.
- Bolt-in mounting ability.
- 300 Vdc, U.L. Listed.

Applications:

- · Branch distribution
- Motors
- Transformers
- · Solenoids
- · General purpose circuits

Fuseblocks

	1 Pole	2 Pole	3 Pole
100 Amp Case			
Box Lug	R60100-1CR	R60100-2CR	R60100-3CR
200 Amp Case			
Box Lug	R60200-1CR	_	R60200-3CR
400 Amp Case			
Box Lug	R60400-1CR	_	R60400-3CR
600 Amp Case			
Box Lug	R60600-1CR	_	R60600-3CR

For additional information on the R600 series fuseblocks, refer to BIF document 1111.

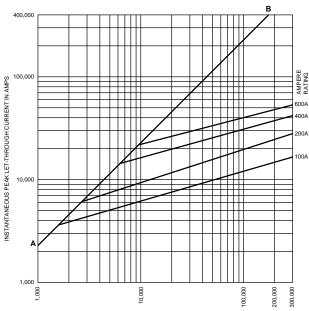


^{**} Meets all performance requirements of U.L. Standard 248-12 for Class RK1 fuses.

LOW-PEAK® Dual-Element, Time-Delay Fuses Class RK1 -- 600 Vac/300 Vdc

LPS-RK 70-600A

Current-Limitation Curves



RMS SYMMETRICAL CURRENTS IN AMPERES A-B=ASYMMETRICAL AVAILABLE PEAK (2.3 x SYMM RMS AMPS)

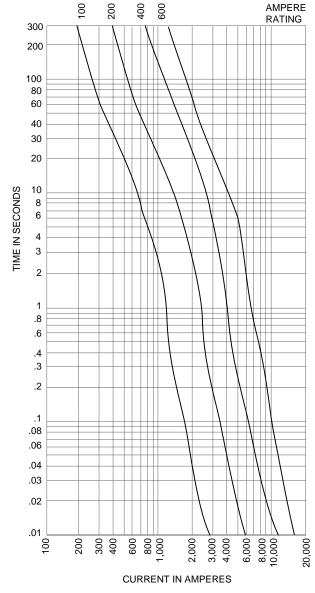
Current-Limiting Effects

Prosp. S.C.C.	Le	Let-Through Current (Apparent RMS Symmetrical) Versus Fuse Rating			
	100A	200A	400A	600A	
5,000	2,200	3,250	5,000	5,000	
10,000	2,700	4,100	7,150	9,600	
15,000	3,050	4,650	7,950	10,650	
20,000	3,300	5,100	8,650	11,500	
25,000	3,500	5,500	9,200	12,200	
30,000	3,700	5,800	9,650	12,750	
35,000	3,900	6,100	10,100	13,300	
40,000	4,050	6,400	10,450	13,750	
50,000	4,300	6,850	11,100	14,600	
60,000	4,550	7,250	11,700	15,300	
80,000	4,950	7,950	12,650	16,450	
100,000	5,250	8,550	13,450	17,450	
150,000	5,900	9,750	15,050	19,400	
200,000	6,450	10,700	16,300	20,900	
250,000	6,850	11,500	17,350	22,100	
300,000	7,250	12,200	18,250	23,200	

^{*}Values derived from curve data.



Time-Current Characteristic Curves-Average Melt



For information of previous design LPS-RK 70-600S, see BIF document 1049.

This bulletin is intended to clearly present comprehensive product data and provide technical information that will help the end user with design applications. Bussmann reserves the right, without notice, to change design or construction of any products and to discontinue or limit distribution of any products. Bussmann also reserves the right to change or update, without notice, any technical information contained in this bulletin. Once a product has been selected, it should be tested by the user in all possible applications.



Form No. LPS-RK 70-600 Page 2 of 2 BIF Doc #1002