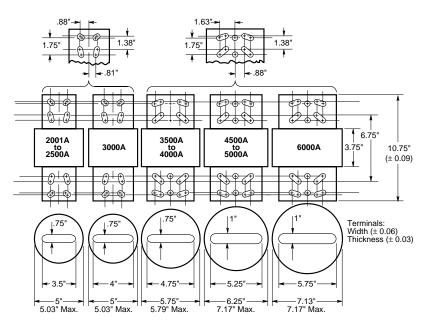
LOW-PEAK® Time-Delay Fuses Class L - 600 Volt

KRP-C 2001-6000A



Dimensional Data

Hole diameters and slot widths (± 0.03) All other tolerances (± 0.02)



Catalog Symbol: KRP-C_SP

Time-Delay – 4 seconds (minimum) at 500% rated current Current-Limiting

Ampere Rating: 2001 to 6000 Amperes **Voltage Rating:** 600 Volts AC (or less)*

Interrupting Rating: 300,000A RMS Sym. (UL)

Agency Approvals:

UL Listed – Special Purpose $^{\mathfrak{L}}$, Guide JFHR, File E56412 CSA Certified (200,000 AIR), Class 1422-02, File 53787

Class L per CSA-C22.2 No. 248.10 *601-3000A is rated 340 VDC and 50 KAIC.

£Meets all performance requirements of UL Standard 248-10 for Class L fuses.

Ampere Ratings†

Catalog	Ctn.	Weight**		Catalog	Ctn.	Weight**	
Number	Qty.	Lbs.	Kg.	Number	Qty.	Lbs.	Kg.
KRP-C-2001SP				KRP-C-4500SP	1	29	13.154
KRP-C-2400SP	1	17.25	7.824	KRP-C-5000SP	'	25	10.101
KRP-C-2500SP				KRP-C-6000SP	1	36	16.329
KRP-C-3000SP	1	18.25	8.278				
KRP-C-3500SP							
KRP-C-3800SP	1	23.50	10.659				
KRP-C-4000SP							

[†]Special purpose rating of 300,000 AIR.

General Information:

- All purpose silver-linked fuse for both overload and short-circuit protection for high capacity systems (mains and large feeders).
- Time-delay (minimum of four seconds at five times amp rating) for close sizing.
- Current-limiting action of the fuse generally affords considerable reduction in bus bracing.
- Interrupting rating of 300,000 amperes complies with NEC Sections 110-9 and 230-65 for today's large capacity systems.
- O-ring seals maximize pressure build-up during current-limiting action and ensure filler retention.
- High grade silica-sand filler; accelerates response of fuse to short-circuits by having quenching effect upon the fuse arc.
- 99.9% pure silver fuselinks. The high conductivity of silver gives low watt loss and low operating temperature at normal current levels; maximizes total clearing I²t fault energy let-through.
- Selective coordination (blackout prevention)
- · Glass melamine tube.
- Silver-plated end bells.

CE logo denotes compliance with European Union Low Voltage Directive (50-1000 VAC, 75-1500 VDC). Refer to BIF document #8002 or contact Bussmann Application Engineering at 314-527-1270 for more information.

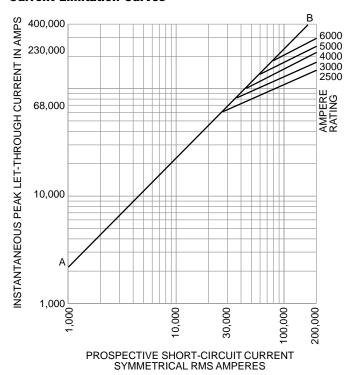


^{**}Weight per carton.

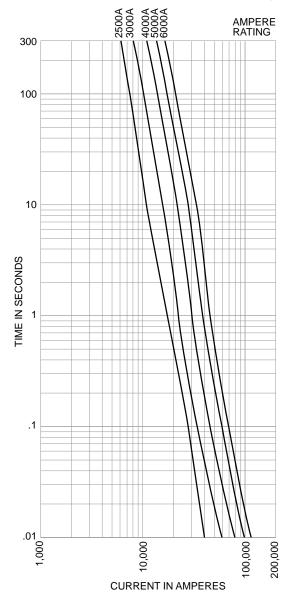
LOW-PEAK® Time-Delay Fuses Class L - 600 Volt

KRP-C 2001-6000A

Current-Limitation Curves



Time-Current Characteristic Curves-Average Melt



This bulletin is intended to clearly present comprehensive product data and provide technical information that will help the end user with design applications. Bussmann reserves the right, without notice, to change design or construction of any products and to discontinue or limit distribution of any products. Bussmann also reserves the right to change or update, without notice, any technical information contained in this bulletin. Once a product has been selected, it should be tested by the user in all possible applications.

